

250A400

- 250 Watts CW
- 10kHz-400MHz
- Class A
- Portable
- Full VSWRtolerant
- CE & RoHS Compliant
- High Efficiency

Features

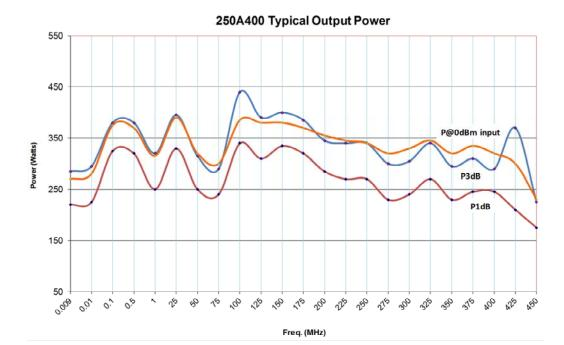
The Model 250A400 is a solid-state, self-contained, air-cooled, broadband amplifier designed for applications where instantaneous bandwidth, high gain and linearity are required. Available in a stylish, contemporary cabinet for benchtop use or with cabinet removed for rack mounting.

The Model 250A400, when used with a sweep generator, will provide a minimum of 250 watts of RF power. Included is a front panel gain control which permits the operator to conveniently set the desired output level. The 250A400 is protected from RF input overdrive by an RF input leveling circuit which controls the RF input level to the RF amplifier first stage when the RF input level is increased above 0dBm. The RF amplifier stages are protected from over-temperature by removing the DC voltage to them if an over-temperature condition occurs due to cooling blockage or fan failure. The Model 250A400 is equipped with a Digital Control Panel (DCP) which provides both local and remote control of the amplifier. The DCP uses a color LCD touch screen display to indicate the operate status and fault

conditions if an over-temperature or power supply fault has occurred. The unit can be returned to operate when the condition has been cleared.

All amplifier control functions and status indications are available remotely through the included Remotes Package. The Remotes Package includes GPIB/IEEE-488 format, RS-232 hardwire and fiber optic, USB, and Ethernet. The bus interface connector is located on the back panel and positive control of local or remote operation is assured by a Local/Remote switch on the front panel of the amplifier. Also included with the Remotes Package is a safety interlock circuit for use with external safety switch interlocks. This circuit prevents the amplifier from going into operate mode unless the external connection is made. A jumper plug is provided for cases where this functionality is not needed.

The export classification for this equipment is EAR99.



AR RF/Microwave Instrumentation 160 School House Rd Souderton, PA 18964 215-723-8181

For an applications engineer call:800.933.8181

www.arworld.us

ISO 9001 Certified



250A400

- 250 Watts CW
- 10kHz-400MHz

Specifications

RATED OUTPUT POWER: 325 watts typical, 250 watts minimum

INPUT FOR RATED OUTPUT: 1.0 mW Max

POWER OUTPUT @ 3dB COMPRESSION: Typical: 325 watts, Minimum: 250 watts

POWER OUTPUT @ 1dB COMPRESSION: Typical: 250 watts, Minimum: 200 watts

FLATNESS: ±1.5 dB typical, ±2.0 dB maximum

FREQUENCY RESPONSE: 10kHz-400 MHz instantane-

ously

GAIN (at maximum setting): 54 dB minimum

GAIN ADJUSTMENT (Continuous Range): 20 dB mini-

mum

INPUT IMPEDANCE: 50 ohms, VSWR 1.5:1 maximum

OUTPUT IMPEDANCE: 50 ohms nominal

MISMATCH TOLERANCE: 100% of rated power without foldback. Will operate without damage or oscillation with any magnitude and phase of source and load impedance. See Application Note #27.

MODULATION CAPABILITY: Will faithfully reproduce AM, FM, or Pulse modulation appearing on input signal.

THIRD ORDER INTERCEPT: 60 dBm typical

NOISE FIGURE: 8.5 dB typical

HARMONIC DISTORTION: Minus 20 dBc maximum at

200 watts

SPURIOUS: Minus 73 dBc typical

PRIMARY POWER: 200-240 VAC, 50/60Hz, 1350

watts

CONNECTORS:

RF Input: N female RF Output: N female

REMOTES PACKAGE:

IEEE-488: 24-pin female

RS-232: 9-pin subminiature D (female) Fiber optic: ST Conn Tx and Rx RS-232

USB 2.0: Type B Ethernet: RJ-45

Safety Interlock: 15-pin subminiature D
COOLING: Forced air (self contained fans)

WEIGHT:

With Cabinet 45 kg (98 lbs)
Without Cabinet 33 kg (73 lbs)

SIZE (W \times H \times D):

With cabinet: $50.3 \times 20.5 \times 74.9 \text{ cm}$ (19.8 x 8.1 x

29.5 in)

Without Cabinet: 48.3 x 17.7 x 74.9 cm (19 x 7.0 x

29.5 in)

RoHS

ENVIRONMENTAL:

Operating Temperature: 5°C / +40°C Operating Altitude: Up to 2000M

Shock and vibration: Normal Truck Transport

REGULATORY COMPLIANCE:

EMC EN 61326-1

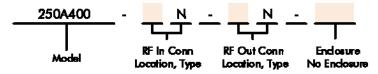
Safety UL 61010-1

CAN/CSA C22.2 #61010-1 CENELEC EN 61010-1 DIRECTIVE 2011/65/EU

> E NE

EXPORT CLASSIFICATION: EAR99

Ordering Options



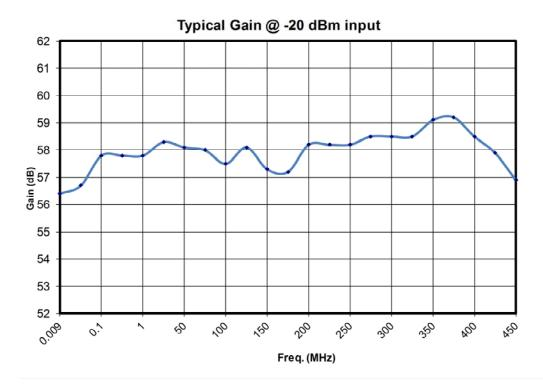
CONNECTOR LOCATION		ENCLOSURE	
Front	F	Enclosure	
Rear	R	No Enclosure	

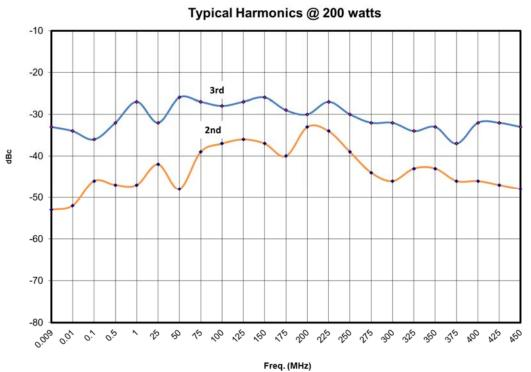
Contact your AR RF/Microwave Instrumentation Sales Associate for specific model configuration pricing.

Graphs

250A400

- 250 Watts CW
- 10kHz-400MHz

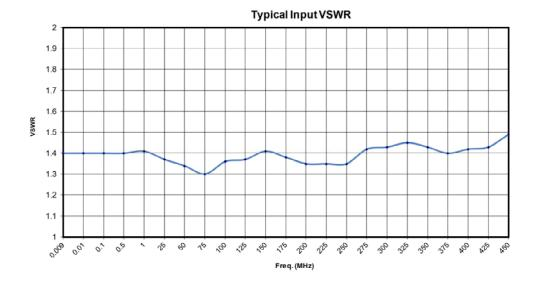




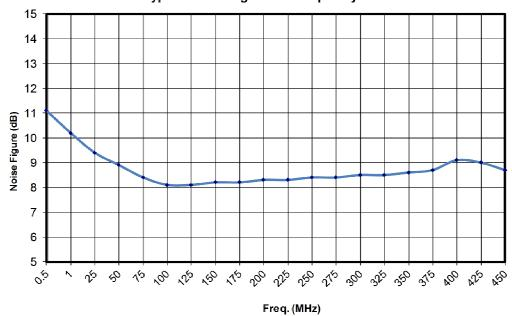
250A400

- 250 Watts CW
- 10kHz-400MHz

Graphs



Typical Noise Figure vs. Frequency



Page 5

250A400

• 250 Watts CW

Envelope Drawing

• 10kHz-400MHz

48.26 cm [19.00 in] 8.57 cm [3.38 in] 14.91 cm 17.70 cm [5.87 in] [6.97 in] LOCAL/REMOTE SWITCH RF INPUT POWER ON BUTTON RF OUTPUT

